FACT SHEET

June 2021

Kod ISIN: PLBGZ0000010 Ticker GPW: BNP

Index: sWIG80, sWIG80TR

About the Group

BNP Paribas Bank Polska S.A. is a local universal bank with global reach. It operates within BNP Paribas, a leading international financial group, existing in 68 countries. The Bank's Group provides services in the areas of retail and corporate banking, capital markets, currency exchange, leasing, consulting and financial intermediation. In terms of the balance sheet total, the Group is sixth in the Polish banking sector.

The Bank's shares are listed on the Warsaw Stock Exchange since 2011.

Fast Forward Strategy 2018-2021

The mission of the Bank is to responsibly offer innovative financial solutions which enable our clients to change their world and which support local economy.

The Bank's strategy for 2018-2021 is based on 5 main pillars: growth, simplicity, quality, enthusiasm and digitalisation.

The Bank's strategic goals

- growth rate of NBI higher than the market average growth
- ROE above 10%
- C/I ratio ~50%

BNP Paribas Bank Polska Group in figures:

PLN 296 m	PLN 124 _{bn}	4 m	446	8,7
net profit -11% y/y	assets	clients	branches	FTE

Material events in H1 2021

- $\bullet\,$ PLN -90.1 m contribution to the bank resolution fund BFG (PLN -103.7 m total BFG costs)
- $\bullet\,$ PLN -259.0 m provision for CHF loans (CJEU)

Material events in H1 2020

- PLN +43.6 m sale of Kasprzaka real estate
 PLN +45.1 m changed valuation of BIK and KIR
- PLN -26.6 m provision for CHF loans (CJEU)
- PLN -9.8 m provision for legal risk lost option case
- PLN -126.0 contribution to the bank resolution fund BFG (PLN -147.6 m total BFG costs)

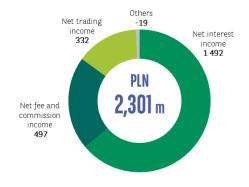
Selected financial data 30.06.2021

Net banking income (NBI)	PLN 2,301 m	-4% y/y
Total costs	PLN 1,240 m	-5% y/y
Net impairments losses	PLN 131 m	-67% y/y
Provision for legal risk related to CHF loans	PLN 259 m	+875% y/y
Equity	PLN 12 bn	+5% y/y
Total loans (gross)	PLN 83 bn	+4% y/y
Deposits	PLN 96 bn	+2% y/y

Financial ratios 30.06.2021

ROE	4.9%
TCR	18.08%
Tier 1	13.28%
MREL (%TLOF)	12.82%
LCR	203%
C/I / C/I excl. BFG costs	53.9% / 48.8%
Net loans / deposits	83.3%
Net interest margin	2.5%

NBI structure 6M 2021 (PLN m)



Rating - Moody's Investors Service

Perspective	Stable
Long-term deposit ratings	Baal
Short-term deposit ratings	Prime-2
Individual assessment (BCA)	bal
Adjusted individual assessment (Adjusted BCA)	baa3
Counterparty risk assessment in long-term / short-term	A3 (cr) / Prime-2 (cr)
Counterparty risk ratings in long-term / short-term	A3/Prime-2

FACT SHEET

Best Bank in Poland 2021 Best Bank for Companies Best service in remote channels

Forbes Highest 5* score in the Forbes Private Banking 2020 ranking list and Forbes recommendation

Black BNP Wealth Management credit card on the podium

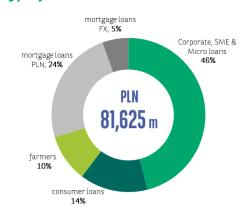
BNP Paribas – Lokata Kapitału Fund ranked first among Polish corporate securiti fund





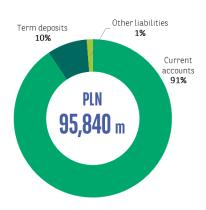
June 2021

Lending portfolio* 30.06.2021

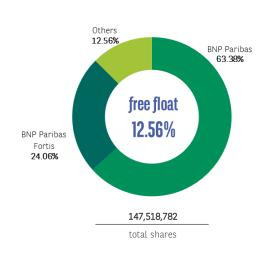


^{*} loans and advances (gross) measured at amortised costs

Customer deposits 30.06.2021



Shareholding structure (30.06.2021)

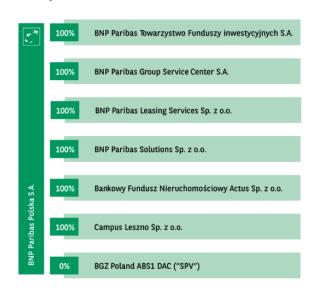


Bank Management Board

Przemysław Gdański	President
Jean-Charles Aranda	Vice-President
André Boulanger	Vice-President
Przemysław Furlepa	Vice-President
Wojciech Kembłowski	Vice-President
Kazimierz Łabno	Vice-President
Magdalena Nowicka	Vice-President
Volodymyr Radin	Vice-President

On 12 May 2021 the Bank's Supervisory Board appointed Ms **Agnieszka Wolska** to the Bank's Management Board as Vice-President of the Management Board as of 1 September 2021 for the duration of the current term of the Bank's Management Board.

Group structure



Investor Relations

Investor Relations Office 2 Kasprzaka St., 01-211 Warsaw e-mail: relacjeinwestorskie@bnpparibas.pl www.bnpparibas.pl/investor-relations

Calendar - release of the next quarterly reports

November 9, 2021 - Q3 2021